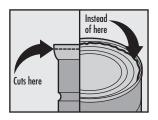


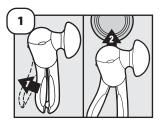
USE & CARE

OXO's side-cutting Can Opener cuts below the can edge, leaving no sharp edges on the can or lid. Our easy-to-turn, side-wind knob requires less force and features OXO's non-slip, comfortable grip. The stainless steel cutting wheel penetrates the outside seal of the can, so the lid won't fall into your

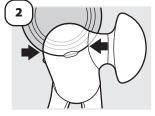
seal of the can, so the lid won't fall into your food. Use the lid pliers for no-touch can lid removal. Enjoy a safe, hygienic and easy way to open small and large cans.




Unlike traditional can openers, a smooth cut is made on side of lid.



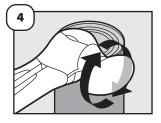
Open handle. Move opener against can.



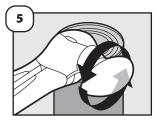
Align top of can with curve on top of opener.




Close handle to begin cut.



Turn knob clockwise until there is a decrease in resistance.



Turn knob counter clockwise one turn to release lid.



Open handle to release can.

